

Minnesota MCOs Agency Model - Provider Information Session

April 2023

The content contained herein ("Confidential Information") are the confidential property of HHAeXchange and may not be copied or distributed outside the HHAeXchange organization without the express written consent of HHAeXchange. Distribution of this document or disclosure of any Confidential Information set forth herein to any party other than the intended recipient(s) of this presentation is expressly prohibited.





HHAeXchange Presenters





Ramo Haji Manager, Provider Experience



Sam Mattei Senior Implementation Specialist



Shawn Bowen Implementation Project Manager





- Blue Cross
- HealthPartners
- Hennepin Health (Home Health Only)
- Itasca Medical Care (IMCare)
- Medica
- PrimeWest Health
- South Country Health Alliance (SCHA)
- UCare
- United Healthcare





- Key Takeaways
- HHAeXchange Mission & Purpose
- EVV Process & Benefits of HHAeXchange
- In Scope Services
- HHAeXchange System Functions

- Next Steps for Providers & System User Training Registration
- Questions



Info Session Takeaways



Top 4 Takeaways from Today



Members & Authorizations

How to review members
 & authorizations within
 HHAeXchange

Visit Confirmation

- Auto scheduling and confirmation from EVV clocking
- How to add and review visits in HHAeXchange

Training

- How to register users for System User Training
- Receipt of LMS Credentials

Next Steps

- Important Dates
- How to access Quick Start Guides and Support Articles



What Applies to Me?



As we walk through this presentation, you will see an indicator next to the HHAeXchange logo in the upper right-hand corner of your screen. This indicator will identify if that workflow applies to an HHAX user, an EDI user or both.

HHAX

- The HHAX indicator applies to providers who will utilize the free HHAeXchange tools.
- An in-depth HHAX specific System User training will be provided separately. Please monitor your emails for training invites.

EDI

- The EDI indicator applies to providers who utilize a 3rd party EVV system.
- An in-depth EDI specific training will be provided separately. Please monitor your emails for training invites.



Mission & Purpose

An End-to-End Ecosystem
For Better Care



MISSION & PURPOSE

Enable the most effective homecare ecosystem everyday

Empowering **simpler** and **better outcomes** for people who represent some of the most vulnerable and fragile members of our society. **HHAeXchange** connects the dots among states, managed care payers, providers, members and caregivers.

Better Homecare, Better Health



HHAeXchange's National Footprint









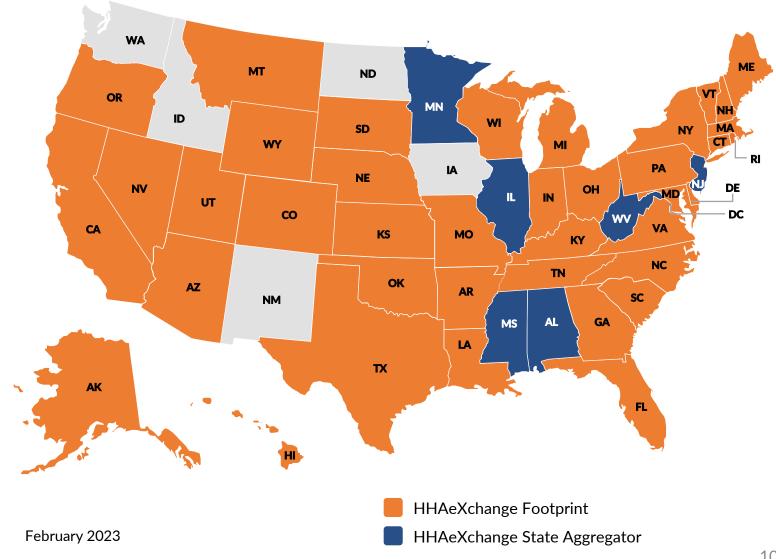














EVV Mandate and Benefits of HHAeXchange



Cures Act Mandated EVV

The Six Data Elements



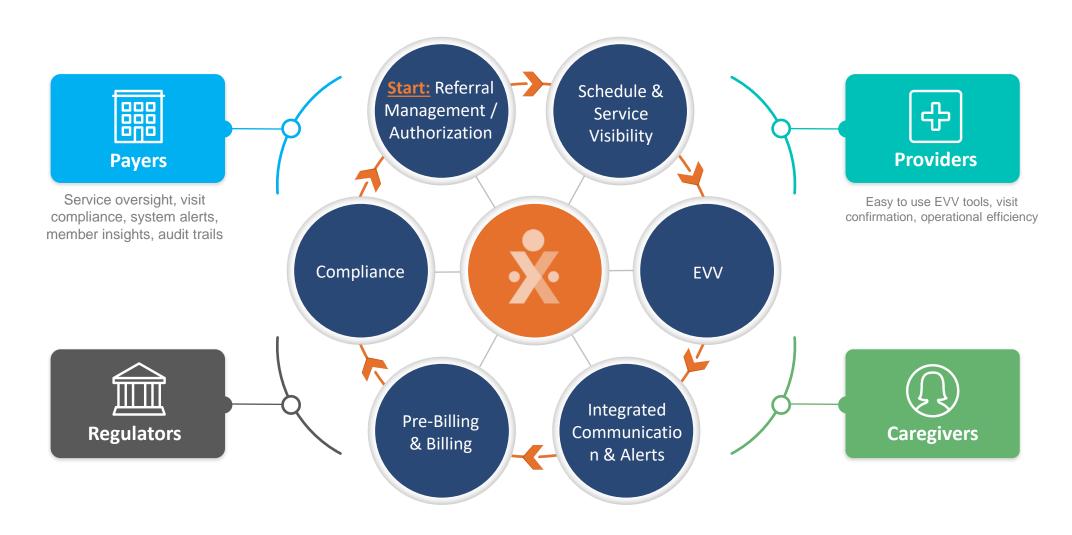
Section 12006 of the 21st Century Cures Act requires states to implement an Electronic Visit Verification (EVV) system for Medicaid-funded Personal Care Services (PCS) by January 1, 2019, and for Home Health Care Services (HHCS) by January 1, 2023. Federal legislation delayed penalties for PCS implementation until January 1, 2020, and a Good Faith Exemption extended the deadline to January 1, 2021.


HHAeXchange will be implemented on June 5th, 2023, to ensure compliance with the Cures Act.

The six data elements
Required to be collected
to meet the CURES Act
EVV Requirement



HHAeXchange The most comprehensive EVV platform for PCS and HHCS





Provider Landscape



Enterprise Providers

- Providers who have their own Enterprise HHAX portal as their agency management and EVV solution.
- You will be able to continue using HHAeXchange, utilizing the system's enhanced Linked Contract functionality.

Existing EDI Providers:

- Providers who have their own HHAX portal which is used to integrate confirmed and billed visit data with their third-party EVV system
- EDI providers may continue to work in their own system, but the data will be sent to HHAX via integration

Existing Free EVV Providers:

 Providers who have their own Free EVV HHAX portal which is used to manage EVV and billing to ensure compliance with linked payers

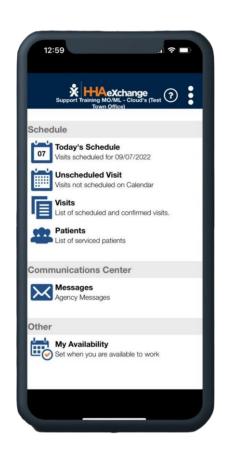
New Providers:

- Providers who do not have an existing HHAX provider portal (including CHHA's). These providers have two options for this implementation:
 - EDI: Integrate their existing third-party EVV system with an HHAX portal to send confirmed and billed visits to Healthfirst
 - Free EVV: Use a Free EVV HHAX portal to confirm and bill visits

HHAeXchange EVV Methods



Telephony





FOB Device

Caregiver Mobile App



In Scope Services



Services Types



Services Types Included in the Program

Personal Services

Personal Care Assistant

Homemaker

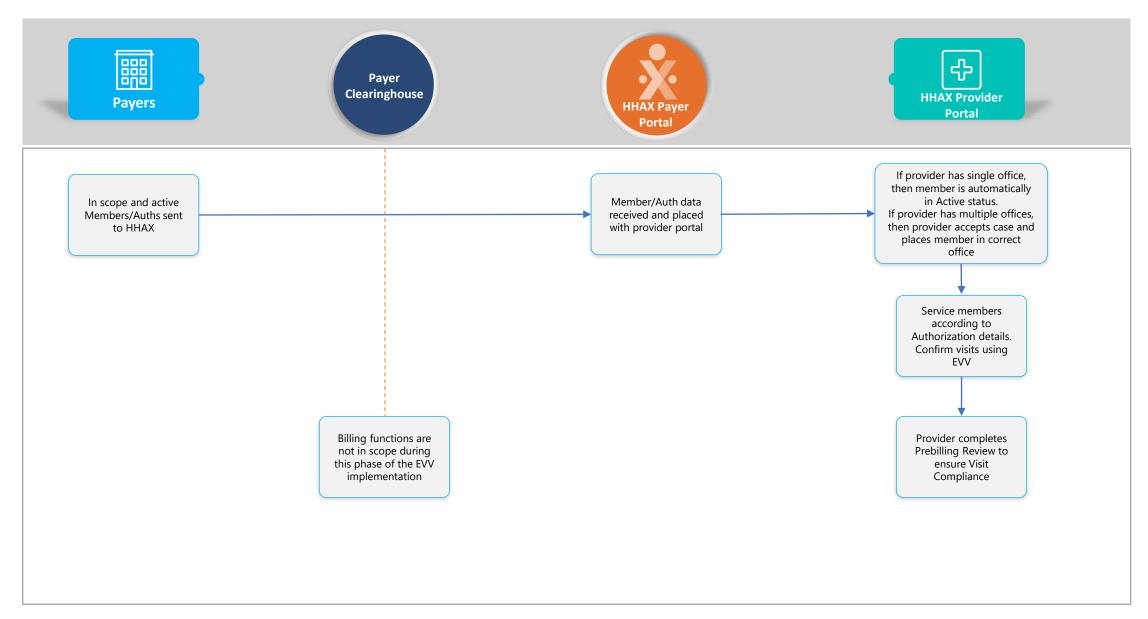
Homecare and Community Support Services

Respite



End to End Process







HHAeXchange System Functions



Member & Authorization Management



- Placement with Authorizations
- Members and Authorizations will be sent to your provider portal prior to the go-live date
- Placement Acceptance will be based on your HHAX office configuration
 - Multiple HHAX offices (locations) Providers must accept and assign placement to the desired office
 - Single HHAX office Cases with be placed with no additional action required
- Authorizations in HHAX can be used to facilitate plan of care and visit confirmations that align with services authorized



Member & Authorization Management



Placement without Authorizations

HHAX Providers

- Providers will add members as needed
- Provider selects payer contract and completes auto placement
- Payer portal validates member information and sends confirmed placement

EDI Providers

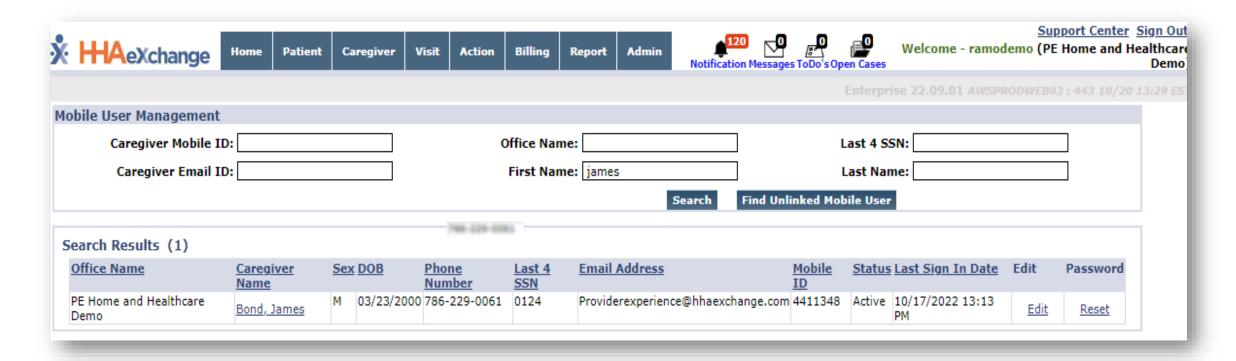
- Provider sends through interface file
- System validates contract for auto placement
- Payer portal validates member information and sends confirmed placement



Mobile User Management



 Mobile User Management allows you to manage your caregivers mobile access for EVV clocking







23

 Visits will be confirmed using the Free HHAX EVV tools or a 3rd-party EVV system

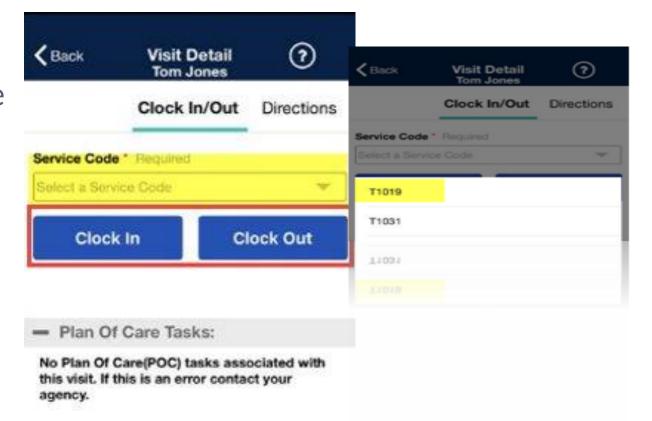
 Manual visit confirmation is required when a caregiver fails to clock utilizing EVV or EVV cannot be linked to the appropriate visit.



Unscheduled Visit Confirmation



- Caregivers will have the ability to confirm unscheduled visits using our HHAeXchange Mobile application.
- Caregivers will have the ability to select the service being performed and complete clocking to automatically create the schedule and complete visit verification.







- Please Note: Billing functions are not in scope during this phase of the EVV implementation
- Billing and claim activities will continue to be performed outside of the HHAeXchange system
- Please contact MN MCOs directly for any billing and claim quetsions



Communications

Member Notes and Payer Communications

MN MCOs will not utilize the HHAeXchange Communication Module.

Please utilize the communications already established for assistance related to authorizations, payment and member eligibility.



Next Steps for Providers

Project Plan Review



Provider Onboarding Milestones:



Free EVV & New Providers

EDI Providers

All Providers



- Providers receive Welcome Letter
- Complete Agency Enrollment Form
- Providers initiate contact with HHAX to begin the integration process
 - Contact EDIsupport@hhaexchange.com
 - Work with the HHAX EDI team to setup and test the integration before go-live

- Providers receive/log into LMS
- Providers log into HHAX portal
- Attend EDI Webinar Sessions

- Scheduling, confirming, billing visits occur on the linked HHAX contract
- Confirmed and billed visits are sent to HHAX provider portal via integration



Register Team Members for Training



Team Training

Signup to Receive Invite

 Open your browser and go to: hhaexchange.com/train-reg



- Select MN as your market and All Payers as your payer
- Register each of your team members to receive an invite to our System User Training
- Multiple users can be submitted on one form by clicking "Add Additional User"
- Once all users have been added click submit
- Please advise your team members to look for a webinar training invite from HHAeXchange and to register for an upcoming training session once received





Free Portal Provider Training Registration

New Payer Implementation Provider System User Training

Market '		Payer *	
	~		~
Past implementations are not available for training.			
Agency Tax ID	Agency Name		Agency Phone
'No hyphens or spaces.			
System Utilization Type *			
	~		
Agency User(s)			
⊗ User 1			
User Name *			
First		Last	
User Email *		User Role	
Oser Email		Oser Role	~
			<u> </u>
+ Add Additional User			
Submit			



Onboarding Links



EDI Providers:

- Contact <u>EDIsupport@hhaexchange.com</u> with the subject line of "Minnesota MCOs" to initiate the integration process with your third-party EVV vendor
- Register for EDI Onboarding
- Register for the System User Training Webinar Week

New Providers + EVV Providers

- Complete the Provider Portal Enrollment Survey
- Register for the System User Training Webinar Week



State Info Hub



Register for Training



Register for EDI Onboarding



Support Resources




State Info Hub



- To ensure you stay up to date on all the information for this project, please visit our State Info Hub
- The State Info Hub will be your primary source of information throughout this implementation
- The website also contains all documents such as welcome packets and training links

www.hhaexchange.com/info-hub/minnesota





HHAeXchange Support



State Info Hub

https://www.hhaexchange.com/infohub/minnesota



Email

MNSupport@hhaexchange.com EDISupport@hhaexchange.com



Phone

1-855-400-4429

MN MCO Support



Contact your Provider Relations Rep

Provider Resources



Questions?



State Info Hub



Register for Training



Register for EDI Onboarding



Thank you!